

CF SHINGLE PANEL (Figure 12)

[CF = Concealed Fastening]

~ 52.56 "

Units of Measurement = Inches (")

~ 16.62 "

Cover 14.56 "

7.28 "

7.28 "

Figure 12.1 Tile Dimensions

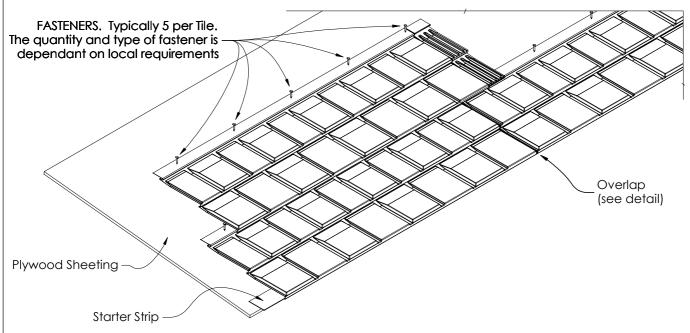


Figure 12.2 Fastening Detail

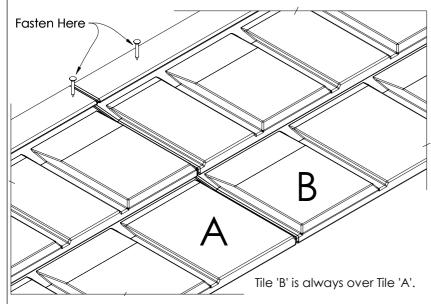


Figure 12.3 Overlap Detail



Figure 12.4 Side Lap Detail

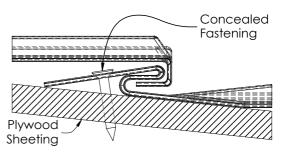


Figure 12.5 Nose Lap Detail